




by Gardner Denver



A full range of accessories are available including:

- close coupled mounting kits
- baseplate/pedestal mounting kits
- line mounted pressure relief valves

GENERAL DESCRIPTION:

Chemsteel pumps are designed to handle common and highly corrosive liquids that must be pumped under pressure. Manufactured to extremely precise tolerance, the Chemsteel pump line prevents system contamination while maintaining the purity and integrity of the liquid being pumped. Its rugged, three-section,or-ring sealed thru-bolt construction provides ease of servicing and parts replacement. Helical gearing offers noise reduction by as much as 10db, while the tandem pumps double the output flow for a single fluid, or with isolation, handle other fluids in direct ratio to the first.

Additionally, Chemsteel pumps offer bi-directional operation for applications requiring reversing flow.

LIFE CYCLE/COST OF OWNERSHIP

Pump design and materials selection, together provide the longest life available from a gear pump.

Key attributes include:

- Gear & bearing combinations of metallic and nonmetallic wear surfaces.
- · Slotted bearings to lubricate shaft and gear surfaces.
- Hydraulic porting to balance axial thrust and to reduce wear.
- Ample port sizing to reduce the likelihood of cavitation when inlet pressure is marginal.
- Effective housing seals with elastic memory prevent leak age of corrosives.

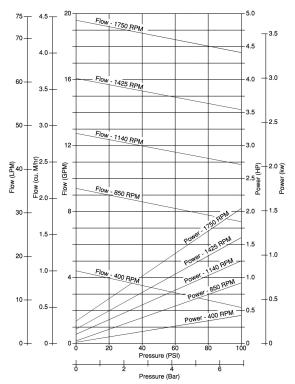
SPECIFIC SOLUTIONS

Gear/bearing design allows for "trimming" for optimizing the pump's maximum flow to reach minimum turndown or to match flow to a specific OEM's requirement.

Special materials combinations are available for specific liquids:

PERFORMANCE:

CAPACITY WATER AT 70° F / 21.2° C



Notes: For continuous service:

Plastic / Plastic gear combinations are limited to 50 psi or 3.5 bar. Metal / Plastic gear combinations are limited to 100 psi or 7 bar. Horsepower requirements increase for viscous fluids.

- Reinforced Polyphenylenesulfide housing construction.
- Gears available in 316 stainless, Alloy C. Also in PTFE White, Polyetheretherketone and Polyphenylenesulfide.
- Shafts are 316 stainless steel or Alloy C.

• Bearings available in carbon or PTFE White or PTFE Red. Full range of seal options including lip seal, packing and mechanical designs.

FIT

Connections are 1 1/2" female NPT or BSPT, pump hardware is metric and close couple adapters mount to both NEMA and IEC standard motor frame sizes for world wide acceptance. The port size is the same as competitive pumps.

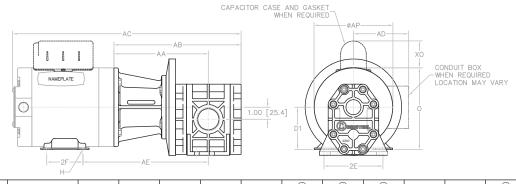
MODEL	S930 NM					
Maximum flow @1750 rpm	20 GPM	75.7 LPM				
Theoretical displacement	50.1 cc/revolution					
Maximum differential pressure	100 psig	6.9 bar				
Maximum system pressure	200 psig	13.8 bar				
Maximum speed	1800	1800 RPM				
Maximum fluid temperature	200° F	93.3° C				
Minimum fluid temperature	-40° F	-40° C				
NPSHR @ 1750 RPM	4 feet	1.8 meters				
Standard port size	1 1/2" FNPT	1 1/2" BSPT				
Weight (lbs)	10 lbs	4.5 kg				

CHEMSTEEL[®] S930 Non-Metallic

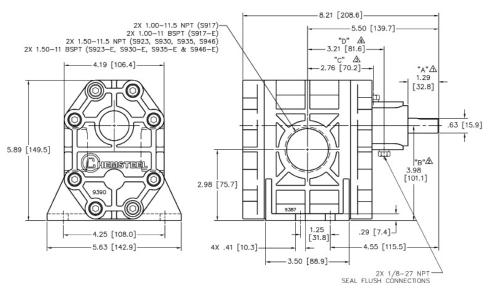
MAINTENANCE

A three-part housing provides easy disassembly and service. Full size bearings match the gear diameter, and eliminate the need for separate wear plates. TFE encapsulating silicone o-ring pump housing seals provide elastic memory to assure an effective long lasting seal and thus avoiding the re-torquing required of pumps using pure TFE. The upper shaft configuration lends itself to inline pump seal maintenance without the leakage of trapped chemicals from an incompletely drained pump.

DIMENSIONS



MOUNTED ADAPTER CODE	KIT PART NO.	MOTOR FRAME			D1	2E	2F	н	0	(1) AP	(1) X0	AA	AB	(1) AC	AD	AE
01	140.105.00	500	inches	3.50	4.88	3.00	Ø.34 SLOT	6.88	6.63	2.25	7.81	10.53	18.91	_	10.37	
C1	M9AD56R	56C		millimeters	88.9	124	76.2	Ø8.6 SLOT	174.8	168.4	57.2	198.4	267.5	480.3	-	263.4
C2	M9AD45TR	143TC	145TC	inches millimeters	3.50 88.9	5.50 139.7	4.00 5.00 102 127	Ø.34 SLOT Ø8.6 SLOT	6.88 174.8	6.63 168.4	2.25 57.2	7.81	10.53	20.10 21.60 510.5 548.6	_	10.19 258.8
		182C	184C	inches millimeters	4.50 114.3	7.50 190.5		Ø.41 SLOT Ø10.4 SLOT	8.69 220.7	7.88 200	2.38 60.3	198.4	267.5	22.8222.04 579.6559.8	_	10.69 271.5
C3 M9AD71RE	150 71 D14 5405		inches	2.80	4.41	3.54	Ø.28 SLOT	5.14	4.69	-	7.31	10.03	19.34	4.00	9.08	
	MYAD7IRE	IEC 71, B14 FACE	millimeters	71	112	89.9	Ø7 SLOT	130.6	119.1	-	185.7	254.8	491.2	102	230.7	
C4 M9AD80	MOADRODE	PAD80RE IEC 80, B14 FAC	B14 EACE	inches	3.15	4.92	3.94	Ø.39 SLOT	6.00	5.69	-	7.31	10.03	19.57	4.51	9.28
	MISADOURE		DIT I ACL	millimeters	80	125	100	Ø10 SLOT	152.4	144.5	-	185.7	254.8	497.1	116	235.7
C5 M9AD9ORE	MOADOORE	IEC 90, B14 FA	DIA EACE	inches	3.54	5.51	3.94	ø.39 SLOT	6.81	6.61	-	7.81	10.53	21.33	5.12	9.83
	DOURE TEC SU, BIT TACE	millimeters	90	140	100	Ø10 SLOT	173	168	-	198.4	267.5	541.8	130	249.7		
C6	M9AD84TR	182TC	184TC	inches millimeters	4.50 114.3	7.50 190.5	4.50 5.50 114.3 139.7	ø.41	8.69 220.7	7.88 200	2.38 60.3	8.62	11.34	23.6322.85 600.2580.4	_	10.56 268.2
		213C	215C	inches millimeters	5.25 133.4	8.50 215.9	5.50 7.00 139.7 177.8	ø10.4	10.25 260.4	9.56 242.8	2.75 69.9	218.9	288	23.8525.47 605.8646.9	_	11.31 287.3
C7	M9AD100RE	AD100RE IEC 100, B14 FACE	inches	3.94	6.30	4.41	ø.47	7.91	7.88	-	8.00	10.72	23.70	5.88	10.12	
			millimeters	100	160	112	ø12	180	200	-	203.2	272.3	602	149.2	257	



- DIMENSION "A" IS APPROXIMATELY 1.00 [25.4] FOR PACKING PUMPS WITH PACKING NUT INSTALLED. DIMENSION "A" IS 1.49 [37.9] FOR LIP SEAL PUMPS.
- STANDARD UPPER DRIVE SHOWN. FOR LOWER DRIVE ARRANGEMENT DIMENSION "B" IS 1.98 [50.3].
- / FOR LIP SEAL PUMPS DIMENSION "C" IS 3.13 [79.6].
- FOR LIP SEAL PUMPS DIMENSION "D" IS 3.13[79.6].

To order a CHEMkitTM, simply add a "K" to the end of the model number. A repair kit contains the following parts: bearings, gears, o-rings, shafts, keys, and retaining ring.

OBERDORFER PUMPS by Gardner Denver

5900 Firestone Drive, Syracuse, NY 13206 Phone: (800) 448-1668; (315) 437-0361 • Fax: (315) 463-9561 Visit **www.oberdorferpumps.com** to find in-depth descriptions of the world's leading high-quality, dependable pumps.

Due to ongoing product improvements, data shown here is subject to change without notice. Contact Oberdorfer Pumps for latest specifications.